

Focus	
Ukraine	

# **Bond Market Insight**

## Interest rates continue to decline

#### **Comment on government bond placement**

Although the total volume of demand slightly declined from last week, it was almost double the amount offered, allowing the MoF to continue lowering interest rates on UAH bonds. For all instruments, the Ministry of Finance used the cap, dividing bids between competitive (indicating the desired interest rate) and non-competitive (satisfied with the weighted average rate), with only a 30% share for non-competitive demand.

#### Table 1. Details of domestic government bonds placed at the auction (UAHbn)

ISIN	Coupon rate (%)		Maturity	Qty of bonds sold	Price (UAH)	Pro- ceeds² (UAHm)	Volume² (UAHm)	YTM <sup>3</sup> (%)	Out- standing (m) <sup>4</sup>
UA4000229025	0.00	@Mty	5-Jun-24	3,000,000	910.97	2,732.91	3,000.00	16.99	6,000.00
UA4000228910	18.15	SA	23-Jul-25	4,000,000	1,054.96	4,219.85	4,000.00	18.76	12,000.00
UA4000229116	18.87	SA	24-Feb-27	4,000,000	1,035.21	4,140.84	4,000.00	19.82	4,000.00
Total UAH				11,000,000		11,093.60	11,000.00		22,000.00

Note: [1] payment frequency abbreviations: M - monthly, Qtly - quarterly, SA - semi-annually, @Mty - at maturity date; [2] proceeds and volumes for the USD-denominated bonds are calculated based on the previous day's exchange rate 36.44/USD, 39.37/EUR; [3] yields on coupon-bearing bonds are effective yields to maturity. Sources: Ministry of Finance of Ukraine, Bloomberg, ICU

Demand for seven-month bills increased compared with last week, with almost 4x oversubscription. Interest rates in competitive bids were in a very wide range, from 16.39% to 17.08%. The Ministry rejected the bid with the highest rate, setting the cut-off rate at 17.00% (down 10bp from last week) and the weighted average rate at 16.99% (down 9bp). Bids with a rate of 17% and non-competitive bids were satisfied partially in proportion to their size within the cap.

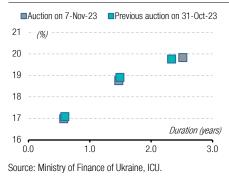
Interest rates for 21-month paper decreased the most: the cut-off rate by 15bp to 17.9% and the weighted average by 13bp, to 17.9%. The MoF satisfied only 32 out of 44 bids, fully satisfying only competitive bids with rates below the cut-off rate.

At the same time, interest rates for the new issue of three-year notes increased slightly. This new paper, which may later become a "reserve bond", has a tenor five months longer than bonds offered in previous weeks. Therefore, participants submitted bids evaluating the longer maturity and the prospect of rates being lowered, with minor differences from last week's auction. The Ministry of Finance satisfied all bids, of course, in full, only those with rates below the cut-off level.

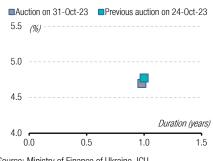
Demand for UAH bonds remains high, but concentrated in the shortest instrument. The total amount of demand could have doubled the amount of funds raised, but with only a selective decline in interest rates. Such demand may allow the Ministry of Finance to attract more funds by changing caps. However, this is unlikely to happen in the coming weeks.

#### WEDNESDAY, 8 NOVEMBER 2023

#### UAH-denominated domestic gov't bonds: yield curve in past two auctions

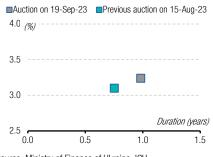


#### USD-denominated domestic gov't bonds: yield curve in past two auctions



Source: Ministry of Finance of Ukraine, ICU.

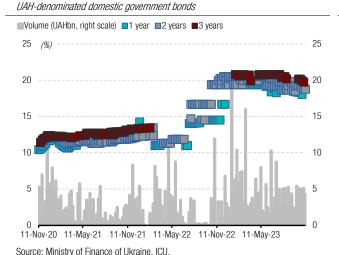
#### EUR-denominated domestic gov't bonds: yield curve in past two auctions

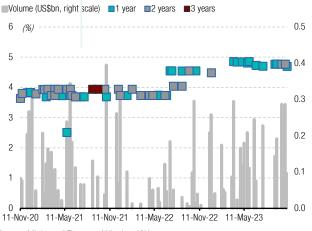


Source: Ministry of Finance of Ukraine, ICU.

### **Appendix: Yields-to-maturity, repayments**

Chart 1. Three-year history of domestic government bond placements at primary market: proceeds (in billions) and yields-to-maturity (%)





Source: Ministry of Finance of Ukraine, ICU.

USD-denominated domestic government bonds

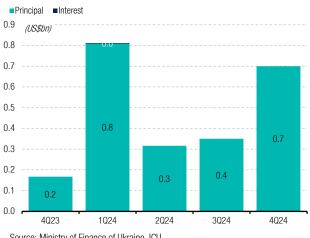
#### Chart 2. Future repayments on domestic government bonds (in billions of currency)

UAH-denominated domestic government bonds



Source: Ministry of Finance of Ukraine, ICU.

USD-denominated domestic government bonds



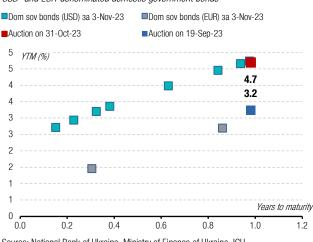
Source: Ministry of Finance of Ukraine, ICU.

#### Chart 3. Fair value of domestic government bonds as calculated by NBU versus placements via primary market auctions

UAH-denominated domestic government bonds Fair value of domestic sovereign bonds (UAH) on 3-Nov-23 Auction on 7-Nov-23 21 YTM (%) 20 19 18 17 16 Years to maturity 15 2 3 4 5 6

Source: National Bank of Ukraine, Ministry of Finance of Ukraine, ICU.

USD- and EUR-denominated domestic government bonds



Source: National Bank of Ukraine, Ministry of Finance of Ukraine, ICU.

This page is intentionally left blank.



11th floor, LEONARDO Business Centre 19-21 Bogdan Khmelnytsky Street Kyiv, 01030 Ukraine Phone/Fax +38 044 3777040 WEB www.icu.ua

#### RESEARCH

Vitaliy Vavryshchuk Head of macro research vitaliy.vavryshchuk@icu.ua

Taras Kotovych ♥ Senior financial analyst (Sovereign debt) taras.kotovych@icu.ua

Dmitriy Dyachenko Financial analyst dmitriy.dyachenko@icu.ua Alexander Martynenko Head of corporate research alexander.martynenko@icu.ua

Mykhaylo Demkiv ♥ Financial analyst (Banks) mykhaylo.demkiv@icu.ua

Investment Capital Ukraine LLC is regulated by Securities and Stock Market State Commission of Ukraine (license numbers: dealer activity AE 263019, broker activity AE 263018, underwriting activity AE 263020 dated 11 April 2013).

#### DISCLAIMER

This research publication has been prepared by Investment Capital Ukraine LLC solely for information purposes for its clients. It does not constitute an investment advice or an offer or solicitation for the purchase of sale of any financial instrument. While reasonable care has been taken to ensure that the information contained herein is not untrue or misleading at the time of publication, Investment Capital Ukraine makes no representation that it is accurate or complete. The information contained herein is subject to change without notice. Copyright and database rights protection exists in this report and it may not be reproduced, distributed or published by any person for any purpose without the prior express consent of Investment Capital Ukraine LLC. All rights are reserved. Any investments referred to herein may involve significant risk, are not necessarily available in all jurisdictions, may be illiquid and may not be suitable for all investors. The value of, or income from, any

investments referred to herein may fluctuate and/or be affected by changes in exchange rates. Past performance is not indicative of future results. Investors should make their own investigations and investment decisions without relying on this report. Only investors with sufficient knowledge and experience in financial matters to evaluate the merits and risks should consider an investment in any issuer or market discussed herein and other persons should not take any action on the basis of this report.



Additional information is available upon request.