

# **Bond Market Insight**

## Active demand with increased rates

### Comment on government bond placement

There was active demand for all maturities in this week's auction. Demand was smoothly distributed among all four bills that had tenors ranging from six months up to three years.

Obviously, most bidders were interested in shorter maturities. The six and 12 month bills received almost equal demand of UAH2.1bn (US\$74m) each. However, demand for the longer maturities came with higher rates. Therefore, the Ministry rejected part of demand for all maturities.

Table 1. Details of domestic government bonds placed at the auction (UAHbn)

ISIN	rate (%) m	Pay- Maturity ent eq <sup>1</sup>	Qty of bonds sold	Price (UAH)	Pro- ceeds² (UAHm)	Volume <sup>2</sup> (UAHm)	YTM³ (%)	Out- standing (m) <sup>4</sup>
UA4000211957	0.00 @	Mty 28-Apr-21	2,000,115	959.01	1,918.13	2,000.12	7.96	6,106.04
UA4000204986	15.36 SA	29-Sep-21	1,789,980	1,054.06	1,886.75	1,789.98	10.25	7,964.54
UA4000204572	16.06 SA	3-Aug-22	1,010,827	1,114.71	1,126.78	1,010.83	11.12	10,083.76
UA4000206460	11.67 SA	22-Nov-23	1,012,995	1,063.50	1,077.32	1,013.00	11.27	11,013.00
Total UAH			5,813,917		6,008.97	5,813.92		35,167.33

Note: [1] payment frequency abbreviations: M - monthly, Qtly - quarterly, SA - semi-annually, @Mty - at maturity date; [2] proceeds and volumes for the USD-denominated bonds are calculated based on the previous day's exchange rate 28.23/USD, 30.23/EUR; [3] yields on coupon-bearing bonds are effective yields to maturity. Sources: Ministry of Finance of Ukraine, Bloomberg, ICU.

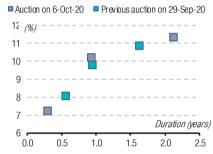
For the six-month bills, the highest rate in submitted demand was 10%. Two bids for low amounts, just UAH100m (US\$3m) were rejected, without material impact on the amount of borrowings. So, rates were kept unchanged at 8%.

The placement of 12-month bills was similar. The highest rate was 11%, and the Ministry rejected three bids for almost UAH300m (US\$11m). In the end, UAH1.8bn (US\$67m) was accepted, a good result for now, as the cut-off rate remained unchanged at 10%, and the weighted-average rate was up just 11bp to 10%.

The Ministry decided to increase rates only for the two-year bills. The highest rate in demand was 11.25%. Three bids that amounted to UAH300m (US\$11m) were rejected. But to sell UAH1bn (US\$36m) of bills at par value to the other four bidders, the MoF had to increase the cut-off rate by 35bp to 10.85% and the weighted-average rate by 32bp to 10.82%. An increase in rates for this issue was inevitable, as the lowest rate was 10.75% or 25bp above the cut-off rate set two weeks ago. Therefore, taking into the account the weighted-average rate for these bills, most of accepted demand had rates close to the cut-off rate, so the MoF chose the rate that provided

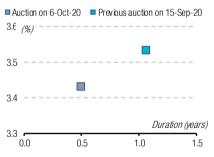
#### THURSDAY, 15 OCTOBER 2020

## UAH-denominated domestic gov't bonds: yield curve in past two auctions



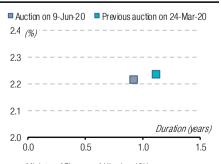
Source: Ministry of Finance of Ukraine, ICU.

### USD-denominated domestic gov't bonds: yield curve in past two auctions



Source: Ministry of Finance of Ukraine, ICU.

## EUR-denominated domestic gov't bonds: yield curve in past two auctions



Source: Ministry of Finance of Ukraine, ICU.



the most proceeds.

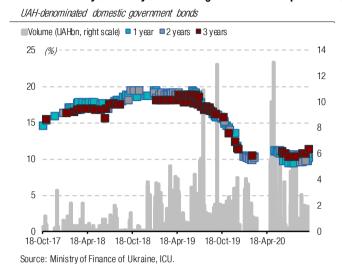
Unexpectedly, the Ministry did not increase the rate for the three-year bills. It's been several months since similar maturities were offered. Instead, the Ministry has been offering bills with shorter tenors. This week, the maturity was extended by nine months. Therefore, rates would be expected to rise. But out of six bids for this issue, three were submitted with the same rate as last week for bills with redemption in February 2023, which amounted to almost 90% of demand. Obviously, with that much demand there was no reason for a rate increase. Therefore, rates remained steady at 10.95%.

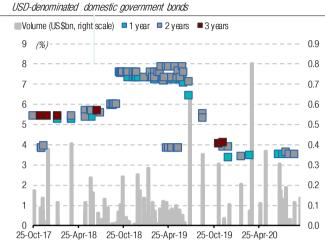
The primary market has become a bit more active. This activity likely was supported by the NBU's five-year loans provided to 14 banks last Friday. Banks could use the liquidity to replace funds used to purchase bills last week, or to purchase new bills on Tuesday. This was the second consecutive week we saw active demand with slightly elevated rates, which induced the MoF to increase rates where it could obtain a large amount of budget financing.



## **Appendix: Yields-to-maturity, repayments**

Chart 1. Three-year history of domestic government bond placements at primary market: proceeds (in billions) and yields-to-maturity (%)





Source: Ministry of Finance of Ukraine, ICU.

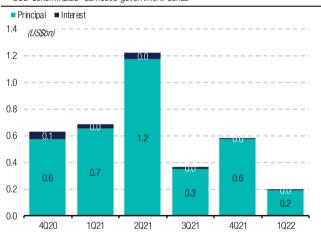
Chart 2. Future repayments on domestic government bonds (in billions of currency)





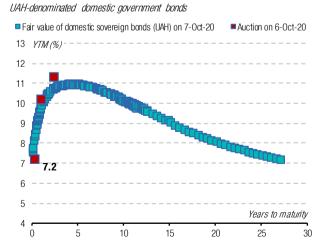
Source: Ministry of Finance of Ukraine, ICU.

USD-denominated domestic government bonds

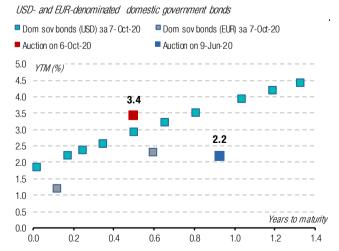


Source: Ministry of Finance of Ukraine, ICU.

#### Chart 3. Fair value of domestic government bonds as calculated by NBU versus placements via primary market auctions



Source: National Bank of Ukraine, Ministry of Finance of Ukraine, ICU.



Source: National Bank of Ukraine, Ministry of Finance of Ukraine, ICU.



This page is intentionally left blank.



11th floor, LEONARDO Business Centre 19-21 Bogdan Khmelnytsky Street Kyiv, 01030 Ukraine Phone/Fax +38 044 3777040

WEB www.icu.ua





#### RESEARCH

Sergiy Nikolaychuk

Head of macro research sergiy.nikolaychuk@icu.ua

Taras Kotovych 🔰

Senior financial analyst (Sovereign debt) taras.kotovych@icu.ua

**Dmitriy Dyachenko** 

Junior financial analyst dmitriy.dyachenko@icu.ua Alexander Martynenko

Head of corporate research alexander.martynenko@icu.ua

Mykhaylo Demkiv 🔰

Financial analyst (Banks) mykhaylo.demkiv@icu.ua

Investment Capital Ukraine LLC is regulated by Securities and Stock Market State Commission of Ukraine (license numbers: dealer activity AE 263019, broker activity AE 263018, underwriting activity AE 263020 dated 11 April 2013).

## **DISCLAIMER**

This research publication has been prepared by Investment Capital Ukraine LLC solely for information purposes for its clients. It does not constitute an investment advice or an offer or solicitation for the purchase of sale of any financial instrument. While re asonable care has been taken to ensure that the information contained herein is not untrue or misleading at the time of publication, Investment Capital Ukraine makes no representation that it is accurate or complete. The information contained herein is subject to change without notice. Copyright and database rights protection exists in this report and it may not be reproduced, distributed or published by any person for any purpose without the prior express consent of Investment Capital Ukraine LLC. All rights are reserved. Any investments referred to herein may involve significant risk, are not necessarily available in all jurisdictions, may be illiquid and may not be suitable for all investors. The value of, or income from, any

investments referred to herein may fluctuate and/or be affected by changes in exchange rates. Past performance is not indicative of future results. Investors should make their own investigations and investment decisions without relying on this report. Only investors with sufficient knowledge and experience in financial matters to evaluate the merits and risks should consider an investment in any issuer or market discussed herein and other persons should not take any action on the basis of this report.



Additional information is available upon request.