

Focus Ukraine Markets

Domestic liquidity, government bonds, FX market, and macro Research team Alexander Martynenko Taras Kotovych

Weekly Insight

Foreign investors' portfolios increase

Key messages of the today's comments

Domestic liquidity and bonds market

Foreign investors' portfolios increase

Investments by foreigners in Ukrainian domestic bills set a new record, increasing by nearly UAH23bn. It is likely this amount will increase to UAH27bn or US\$1bn.

NBU impacts liquidity

Last week, banking-sector liquidity remained steady with key inflows from the NBU through the FX market. It should remain steady this week, with a possible increase to above UAH110bn.

Foreign exchange market

FX market remains calm

The first round of presidential elections did not impact the FX market. The hryvnia remained slightly volatile at around UAH27/US\$, and slightly appreciated. This week, we expect volatility in the range of UAH26.7–27.3/US\$.

TUESDAY, 9 APRIL 2019

Banks' reserves market (8 April 2019)

	Last	Weekly chg (%)	YoY chg (%)
NBU rate (%) ¹	18.00	+0bp	+100bp
ON rate (%)	16.44	-2bp	+94bp
ON \$ swap (%)	14.39	+26bp	-128bp
Reserves (UAHm) ²	40,830	-12.36	-14.32
DepCerts (UAHm) ³	64,368	+9.46	+0.00

Notes: [1] NBU's key policy rate; [2] stock of banks' reserves held at NBU; [3] stock of NBU's short-term bonds. Source: NBU, Bloomberg, ICU.

Breakdown of govt bond holders (UAHm) (8 April 2019)

	Last	Weekly chg (%)	YoY chg (%)
NBU	337,103	+0.00	-3.77
Banks	362,860	-1.27	+3.73
Residents	25,996	+3.04	-6.51
Individuals	7,900	-0.39	+231.37
Non-res ⁴	22,859	+12.24	+59.26
Total	756,718	-0.19	+1.61

Notes: [1] non-residents

Source: NBU, ICU.

FX market indicators (8 April 2019)

	Last	Weekly chg (%)	YTD chg (%)	
USD/UAH	26.6710	-1.93	+2.58	
EUR/USD	1.1263	+0.53	-8.29	
DXY ²	97.050	-0.32	+7.70	
uah twi ³	122.288	+1.66	+6.28	
Notes: [1] UALI trade, weighted index				

Notes: [1] UAH trade-weighted index.

Source: Bloomberg, ICU.

Gov't bond quotes¹ (9 April 2019)

Maturity	Bid	Ask	
6m	20.00	18.50	
12m	20.00	18.25	
2у	19.75	18.00	
Зу	19.50	17.50	
12m (\$)	7.50	5.25	
2y (\$)	7.50	5.50	

Notes: [1] Actual quotes you can see at www.icu.ua. Source: ICU.

Domestic liquidity and bonds market

Foreign investors' portfolios increase

Investments by foreigners in Ukrainian domestic bills set a new record, increasing by nearly UAH23bn. It is likely this amount will increase to UAH27bn or US\$1bn.

Last week, the MoF took a break from offering two-year bills, and this resulted in the changed demand structure at the auction. After a few weeks of high demand for medium-term bills, last week, demand was concentrated in the three-month and 12-month bills. For the second consecutive week, a large portion of the new bills, approximately UAH2bn, was purchased by foreign investors.

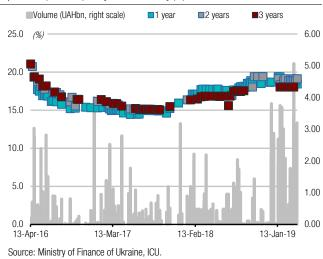
In total, last week, the portfolios of foreign investors increased by UAH2.5bn including UAH2.1bn invested in local-currency bills. Non-banks increased their portfolios by UAH0.7bn, while other bondholders decreased their portfolios.

ICU view: For three weeks in a row, domestic bills have been favoured by foreign investors. It is very likely that demand from this category of investors will continue to be high during the following weeks. Importantly, UAH7.6bn is scheduled for redemption in April, at least some of it owned by foreigners, and some of this amount is likely to be reinvested. Despite redemptions, we expect that portfolios will continue to rise due to new investments, as high as UAH27bn or the equivalent of US\$1bn.

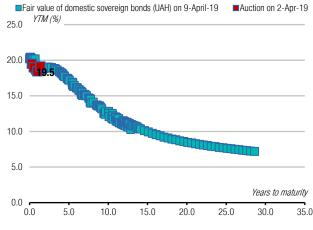
Taras Kotovych, Kyiv, (044) 377-7040 ext.724

Chart 1. Local-currency bonds

Three-year history of domestic government bond placements at primary market: proceeds (in billions) and yields-to-maturity (%)



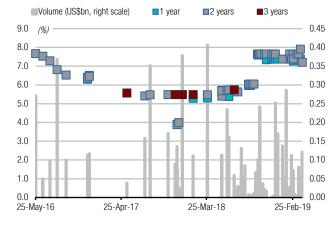
Fair value of domestic government bonds as calculated by NBU versus placements via primary market auctions



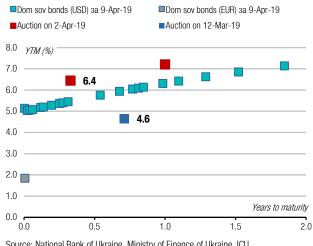
Source: National Bank of Ukraine, Ministry of Finance of Ukraine, ICU.

Chart 2. FX-denominated bonds

Three-year history of domestic government bond placements at primary market: proceeds (in billions) and yields-to-maturity (%)



Fair value of domestic government bonds as calculated by NBU versus placements via primary market auctions



Source: Ministry of Finance of Ukraine, ICU.

Source: National Bank of Ukraine, Ministry of Finance of Ukraine, ICU.

NBU impacts liquidity

Last week, banking-sector liquidity remained steady with key inflows from the NBU through the FX market. It should remain steady this week, with a possible increase to above UAH110bn.

Treasury operations had a negative impact, absorbing UAH3.2bn last week, and through reserves exchange in cash liquidity, it lost additional UAH1.3bn. The NBU contributed to liquidity with UAH3.2bn of inflows after it purchased US\$118.4m of FX from the market.

ICU view: We do not anticipate sufficient changes in liquidity this week. Banks could increase exchange of reserves in cash, which is usual for the first half of the month. But support from the NBU will be maintained, as foreign investors are still investing in Ukrainian bills, and the NBU will have to purchase additional FX providing liquidity for the market.

Taras Kotovych, Kyiv, (044) 377-7040 ext.724

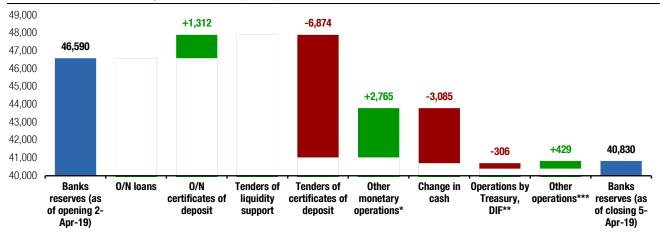
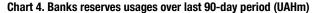
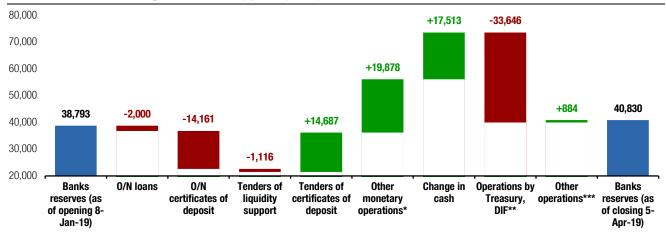


Chart 3. Banks reserves usages over last week(UAHm)





Notes: [1] data from the NBU's daily reporting https://bank.gov.ua/control/uk/publish/article?art_id=38643651&cat_id=40807142 * operations repo, purchase and sale of government bonds, FX market interventions, stabilisation loans, FX swap agreements; ** DIF – deposit insurance fund;

interest payments on NBU's loans and on NBU's certificates of deposit, other operations. Source: NBU, ICU.

Foreign exchange market

FX market remains calm

The first round of presidential elections did not impact the FX market. The hryvnia remained slightly volatile at around UAH27/US\$, and slightly appreciated. This week, we expect volatility in the range of UAH26.7-27.3/US\$.

Market-based volatility of a few percentage points remains, with the market being balanced by the NBU. Last week, the NBU purchased a net US\$118.4m, which tempered appreciation; however, the hryvnia strengthened by 2.4% to UAH26.69/US\$.

The main source of support for the hryvnia was likely funds from foreign investors through purchases of new local-currency bills. However, the actual amount of purchased FX by the NBU was a bit larger than new-bill purchases by this group.

The hryvnia's CPI-based real trade-weighted index (which includes currencies of 27 countries that are trade partners of Ukraine) rose 2.4% to 122.5, while in YoY terms, it was up 6.6%.

ICU view: Despite UAH4.9bn of redemption of bills this week, only part of this amount will be paid to foreigners, although they may reinvest these funds. So, supply may exceed demand this week and the hryvnia is not likely to weaken, but stay in the range of UAH26.7-27.3/US\$.

Taras Kotovych, Kyiv, (044) 377-7040 ext.724

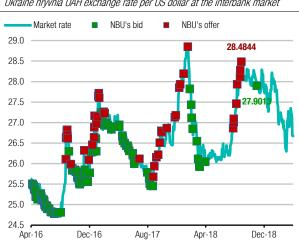
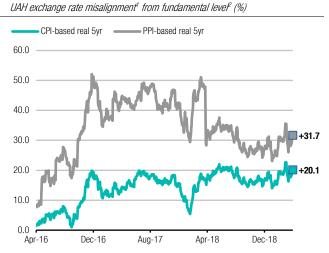


Chart 5. FX market indicators, 3-year history

Ukraine hryvnia UAH exchange rate per US dollar at the interbank market

Notes: the chart provides labels for the average exchange rate at last two NBU auctions (one on buying FX from the market and one on selling it). Source: NBU, Bloomberg, ICU.



Notes: [1] "+" overvalued, "-" undervalued; [2] based on the UAH's CPI- and PPI-based real TWIs. Source: ICU.

This page is intentionally left blank



11th floor, LEONARDO Business Centre 19-21 Bogdan Khmelnytsky Street Kyiv, 01030 Ukraine Phone/Fax +38 044 3777040

INVESTMENT ADVISORY

Makar Paseniuk, CFA, Managing Partner makar.paseniuk@icu.ua

Ivan Shvydanenko, Director ivan.shvydanenko@icu.ua

ASSET MANAGEMENT

Grigoriy Ovcharenko, Director Head of Local Asset Management grigoriy.ovcharenko@icu.ua

TRADE OPERATIONS

Konstantin Stetsenko Managing Partner konstantin.stetsenko@icu.ua

Vlad Sinani, Director Strategy and Business Development vlad.sinani@icu.ua

RESEARCH

Alexander Valchyshen Head of Research alexander.valchyshen@icu.ua

Taras Kotovych ♥ Senior financial analyst (Sovereign debt) taras.kotovych@icu.ua WEB www.icu.ua



Roman Nikitov, ACCA Director roman.nikitov@icu.ua Yuriy Kamarytskyi, Vice President

yuriy.kamarytskyi@icu.ua

Liliya Kubytovych Head of Marketing and Sales liliya.kubytovych@icu.ua

Sergiy Byelyayev Head of Fixed-Income Trading sergiy.byelyayev@icu.ua

Yevgeniya Gryshchenko Head of Brokerage Services Department yevgeniya.gryshchenko@icu.ua

Alexander Martynenko Head of corporate research alexander.martynenko@icu.ua

Mykhaylo Demkiv ♥ Financial analyst (Banks) mykhaylo.demkiv@icu.ua Ruslan Kilmukhametov, Director ruslan.kilmukhametov@icu.ua

Ruslan Patlavsky, Director ruslan.patlavsky@icu.ua

Vitaliy Sivach Trader, Fixed-Income & Forex vitaliy.sivach@icu.ua

Bogdan Vorotilin bogdan.vorotilin@icu.ua

Dmitriy Dyachenko Junior financial analyst dmitriy.dyachenko@icu.ua

Artem Gladchenko Junior financial analyst artem.gladchenko@icu.ua

Investment Capital Ukraine LLC is regulated by Securities and Stock Market State Commission of Ukraine (license numbers: dealer activity AE 263019, broker activity AE 263018, underwriting activity AE 263020 dated 11 April 2013).

DISCLAIMER

This research publication has been prepared by Investment Capital Ukraine LLC solely for information purposes for its clients. It does not constitute an investment advice or an offer or solicitation for the purchase of sale of any financial instrument. While reasonable care has been taken to ensure that the information contained herein is not untrue or misleading at the time of publication, Investment Capital Ukraine makes no representation that it is accurate or complete. The information contained herein is subject to change without notice. Copyright and database rights protection exists in this report and it may not be reproduced, distributed or published by any person for

any purpose without the prior express consent of Investment Capital Ukraine LLC. All rights are reserved. Any investments referred to herein may involve significant risk, are not necessarily available in all jurisdictions, may be illiquid and may not be suitable for all investors. The value of, or income from, any investments referred to herein may fluctuate and/or be affected by changes in exchange rates. Past performance is not indicative of future results. Investors should make their own investigations and investment decisions without relying on this report. Only investors with sufficient knowledge and experience in financial matters to evaluate the merits and risks should consider an investment in any issuer or market discussed herein and other persons should not take any action on the basis of this report.



Additional information is available upon request.