

Focus Ukraine Markets

Money & bond markets. FX market, macroeconomics

2

3

Research team

**Alexander Valchyshen Taras Kotovych Dmytro Dyachenko** 

## **Daily Insight**

## **UAH** near 7-month low

**Key messages of the today's comments** 

### **Domestic liquidity**

Liquidity steady ......2

At Tuesday's close, banking sector liquidity remained steady with fund reallocations to CDs. Total liquidity declined UAH0.15bn to UAH80.14bn as banks reallocated funds from reserves to CDs, purchasing additional 2-week CDs instead of ON instruments. Total CDs outstanding rose UAH2.25bn to UAH32.90bn as 2-week CDs rose UAH4.43bn and ON CDs declined UAH2.18bn; banks' correspondent accounts with the NBU declined UAH2.40bn to UAH47.24bn. 2

### Foreign exchange markets

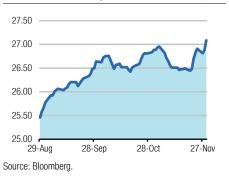
UAH near 7-month low......3

The hryvnia weakened another 0.5% to 27.0139 USD/UAH, having extended its Tuesday losses. The key drivers of the UAH's depreciation were excess demand for the USD in the local FX market and higher liquidity. Although the USD was globally weaker on Wednesday, it did not support the hryvnia. In the local market, the hryvnia sold for 26.69 USD/UAH versus 26.83 to buy at the Ukrainian cash market. Its CPIbased real trade-weighted index fell 0.66% to 111.08; in year-on-year terms, it is down 1.55% from 112.80 last year.

### Appendix #1: Domestic liquidity

### **THURSDAY, 30 NOVEMBER 2017**

### Ukraine's hryvnia exchange rate per US dollar (three months through 29 November 2017)



### Selected indicators of the financial markets (three months through 29 November 2017)

	Last	Daily chg (%)	YTD chg (%)			
DOMESTIC LIQUIDITY						
NBU key policy rate (%)	13.50	+0bp	-50bp			
Overnight rate (interbank)	12.00	-10bp	+140bp			
Banks reserves (UAHm)	47,241	-4.83	-5.01			
Deposit certificates* (UAHm)	32,901	+7.33	-47.14			
FOREIGN EXCHANGE MARKET						
UAH per US dollar	27.0850	+0.75	-0.06			
Total trade volume (US\$m)	217.64	-22.90	+28.32			

111.083

168.399

-0.66

#### **UKRAINE SOVEREIGN EUROBOND MARKET**

UAH index CPI-based

UAH index PPI-based

CDS 5yr	434bp +0bp		-219bp			
GLOBAL FINANCIAL MARKET INDICATORS						
S&P 500	2,626.07	-0.04	+17.30			
MSCI EM	1,141.38	-0.45	+32.37			
US dollar index (DXY)	93.164	-0.11	-8.85			
EUR / USD	1.1847	+0.06	+12.65			
Crude oil WTI (US\$/bbl)	57.30	-1.19	+6.66			
Crude oil BRENT (US\$/bbl)	63.11	-0.79	+11.07			
CRB, commodities index	190.90	-0.16	-0.83			
Gold (US\$/ounce)	1,283.89	-0.78	+11.42			

Notes: \* NBU's short-term bonds. Source: Bloomberg, ICU.



### **Domestic liquidity**

### Liquidity steady

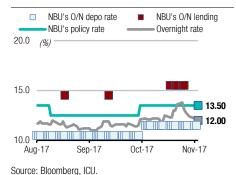
At Tuesday's close, banking sector liquidity remained steady with fund reallocations to CDs. Total liquidity declined UAH0.15bn to UAH80.14bn as banks reallocated funds from reserves to CDs, purchasing additional 2-week CDs instead of ON instruments. Total CDs outstanding rose UAH2.25bn to UAH32.90bn as 2-week CDs rose UAH4.43bn and ON CDs declined UAH2.18bn; banks' correspondent accounts with the NBU declined UAH2.40bn to UAH47.24bn.

The negative impact of non-monetary autonomous operations declined to UAH0.15bn as the net outflow to Treasury accounts declined to UAH1.22bn, mostly offset by an increase in reserves due to cash exchanges. The NBU performed no additional monetary operations having an impact on liquidity.

ICU view: Liquidity remained steady with very little decline due to the negative impact from non-monetary operations. During the last two days of November (yesterday and today), the decline in liquidity could have accelerated, but most likely total banking sector liquidity should not fall below UAH75bn.

Taras Kotovych, Kyiv, (044) 377-7040 ext.724

### Interest rates in the banks' reserves market (three months through 29 November 2017)



-----g, ....

### Key indicators (as of 29 November 2017)

Last	•	•	Monthly chg (%)	cha (%)
RANKS' RESERVES MA		ong (70)	ong (70)	ong (70)

DANNO HEOR	DAING HEGERIAES MAINER (70)					
NBU rate <sup>1</sup>	13.50	+0bp	+0bp	+0bp	-50bp	
ON rate	12.00	-10bp	-80bp	-10bp	+140bp	
ON \$ swap	11.95	+8bp	+0bp	+9bp	+48bp	
DOMECTIC LIQUIDITY (UALL MILLION)						

DOMESTIC LIQUIDITY (UARI MILLION)					
Reserves <sup>2</sup>	47,241	-4.83	-19.52	-14.42	-5.01
DepCerts <sup>3</sup>	32,901	+7.33	+57.21	+17.97	-47.14
Total	80,142	-0.19	+0.65	-3.55	-28.43

BREAKDUV	BREANDOWN OF GOV! BOND HOLDERS (UAH MILLION)				
NBU	360,573	+0.00	+0.00	+0.00	+1.24
Banks	310,083	+0.15	-0.74	-1.19	+80.19
Residents	21,240	+0.10	-1.61	-4.01	-9.85
Non-res <sup>4</sup>	4,787	+0.00	-9.85	+4.14	-24.63
Total	697,828	+0.07	-0.42	-0.59	+26.85

IMPLIED YIELDS OF THE UAH NDF MARKET (%)						
1 month	13.53	-257bp	+4bp	-226bp	-878bp	
3 months	14.31	-87bp	-65bp	-86bp	-776bp	
6 months	12.41	-44bp	-27bp	-26bp	-564bp	
1 vear	11.57	-19hn	-19hn	-13bn	-442hn	

UKRAINE SOVEREIGN EUROBOND MARKET						
CDS 5yr	434	+0bp	+0bp	-13bp	-219bp	

Notes: [1] NBU's key policy rate; [2] stock of banks' reserves held at NBU; [3] stock of NBU's short-term bonds; [4] non-residents.

Source: Bloomberg, ICU.



### Foreign exchange markets

### **UAH near 7-month low**

The hryvnia weakened another 0.5% to 27.0139 USD/UAH, having extended its Tuesday losses. The key drivers of the UAH's depreciation were excess demand for the USD in the local FX market and higher liquidity. Although the USD was globally weaker on Wednesday, it did not support the hryvnia. In the local market, the hryvnia sold for 26.69 USD/UAH versus 26.83 to buy at the Ukrainian cash market. Its CPI-based real trade-weighted index fell 0.66% to 111.08; in year-on-year terms, it is down 1.55% from 112.80 last year.

The US dollar struggled to find direction yesterday despite strong macroeconomic statistics. According to the second estimate, real GDP rose 3.3% QoQ in seasonally adjusted annualized terms in the third quarter, beating expectations of 3.2% growth. This was the highest economic growth rate in three years. At the same time, US pending home sales also rose more than expected in October. However, the DXY index fell 0.1% to 93.16 due to a stronger euro.

The economic confidence in the Eurozone rose to 114.6 in November, the highest level since 2000, while German inflation increased to 1.8% YoY in the same month, up from 1.6% YoY in October. However, solid US statistics, which supported the USD, had an opposite effect on the euro, restricting its growth as it only strengthened 0.1% to 1.1847 EUR/USD.

The Russian ruble fell 0.4% to 58.6348 USD/RUB on the back of volatile oil prices. At the same time, the ruble got some support thanks to strong demand for Russian domestic government bonds at Wednesday's auction. The Chinese renminbi was traditionally stable, closing down 0.1% to 6.6167 USD/CNY.

Alexander Valchyshen, Kyiv, (044) 377-7040 ext.721 Dmytro Dyachenko, Kyiv, (044) 377-7040 ext.738

### Key indicators (as of 29 November 2017)

Last Daily Weekly Monthly YTD chg (%) chg (%) chg (%) chg (%) chg (%)

EXCHAN	EXCHANGE RATES (PER US DOLLAR, EXCEPT EURO, POUND)						
UAH	27.0850	+0.75	+1.44	+1.04	-0.06		
USD <sup>1</sup>	93.164	-0.11	-0.06	-1.85	-8.85		
EUR	1.1847	+0.06	+0.21	+2.06	+12.65		
JPY	111.9300	+0.40	+0.64	-1.53	-4.30		
GBP <sup>2</sup>	1.3409	+0.52	+0.63	+2.14	+8.66		
CNY	6.6167	+0.13	+0.10	-0.51	-4.73		
RUB	58.6348	+0.37	+0.38	+0.92	-4.72		

Notes: [1] DXY, US dollar index; [2] British pound. Source: Bloomberg, ICU.

### Ukraine hryvnia UAH exchange rate per US dollar at the interbank market (three months through 29 November 2017)

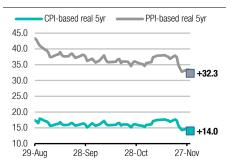


Notes: the chart provides labels for the average exchange rate at last two NBU auctions (one on buying FX from the market and one on selling it). Source: NBU, Bloomberg,

### Ukraine hryvnia UAH exchange rate per US dollar at the cash market (three months through 29 November 2017)



# UAH exchange rate misalignment<sup>1</sup> from fundamental level<sup>2</sup> (%) (three months through 29 November 2017)



Notes: [1] "+" overvalued, "-" undervalued; [2] based on the UAH's CPI- and PPI-based real TWIs. Source: ICU.

Readers may follow the ICU trade-weighted indices of the local-currency, the hryvnia (UAH), on the ICU <u>website</u>.



## **Appendix #1: Domestic liquidity**

Chart 1. Banks reserves usages over last reporting date (UAHm)

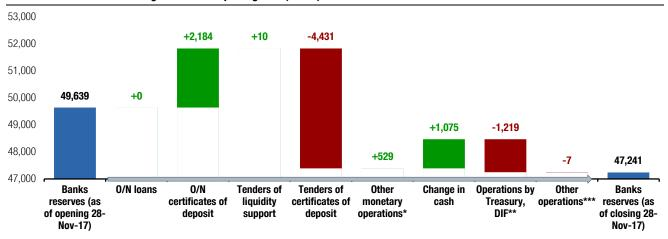


Chart 2. Banks reserves usages over last 90-day period (UAHm)

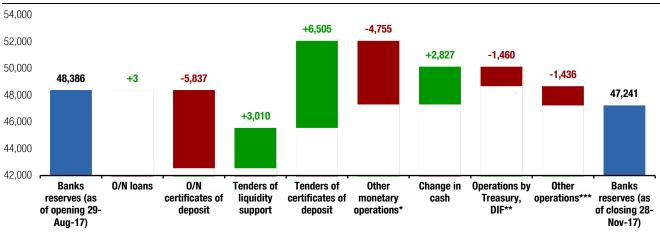
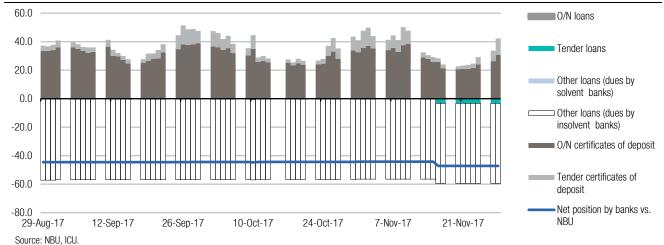


Chart 3. Stocks of NBU's monetary instruments and net position by banks versus NBU (UAHbn)



Notes: [1] data from the NBU's daily reporting <a href="https://bank.gov.ua/control/uk/publish/article?art\_id=38643651&cat\_id=40807142">https://bank.gov.ua/control/uk/publish/article?art\_id=38643651&cat\_id=40807142</a>;

\* operations repo, purchase and sale of government bonds, FX market interventions, stabilisation loans, FX swap agreements; \*\* DIF – deposit insurance fund; \*\*\* interest payments on NBU's loans and on NBU's certificates of deposit, other operations. Source: NBU, ICU.



This page is intentionally left blank



11th floor, LEONARDO Business Centre 19-21 Bogdan Khmelnytsky Street Kiev, 01030 Ukraine Phone/Fax +38 044 2200120

WEB www.icu.ua





#### **CORPORATE FINANCE**

Makar Paseniuk, CFA, Managing Director makar.paseniuk@icu.ua

Ivan Shvydanenko, Director ivan.shvydanenko@icu.ua

Roman Nikitov, ACCA Director roman.nikitov@icu.ua

Yuriy Kamarytskyi, Vice President yuriy.kamarytskyi@icu.ua

Ruslan Kilmukhametov, Director ruslan.kilmukhametov@icu.ua

Ruslan Patlavsky, Director ruslan.patlavsky@icu.ua

### STRATEGY AND CORPORATE DEVELOPMENT

Vlad Sinani, Director vlad.sinani@icu.ua

#### **SALES AND TRADING**

Konstantin Stetsenko 🔰 Managing Director konstantin.stetsenko@icu.ua

Liliya Kubytovych 🔰

Asset Management Product Sales liliya.kubytovych@icu.ua

Sergiy Byelyayev

Fixed-Income Trading sergiy.byelyayev@icu.ua

Yevgeniya Gryshchenko Fixed-Income Sales

yevgeniya.gryshchenko@icu.ua

Alexander Martynenko 🔰

Head of corporate research

Vitaliy Sivach 🔰

Fixed-Income & FX Trading vitaliy.sivach@icu.ua

Bogdan Vorotilin 💆

Financial analyst (Food & Agribusiness) bogdan.vorotilin@icu.ua

### RESEARCH

Alexander Valchyshen 🔰 Head of Research alexander.valchyshen@icu.ua

Taras Kotovych 🔰 Senior financial analyst (Sovereign debt) taras.kotovych@icu.ua

alexander.martynenko@icu.ua Mykhaylo Demkiv 🔰

Financial analyst (Banks) mykhaylo.demkiv@icu.ua Lee Daniels, Rolfe Haas

Editors

Investment Capital Ukraine LLC is regulated by Securities and Stock Market State Commission of Ukraine (license numbers: dealer activity AE 263019, broker activity AE 263018, underwriting activity AE 263020 dated 11 April 2013).

#### **DISCLAIMER**

This research publication has been prepared by Investment Capital Ukraine LLC solely for information purposes for its clients. It does not constitute an investment advice or an offer or solicitation for the purchase of sale of any financial instrument. While reasonable care has been taken to ensure that the information contained herein is not untrue or misleading at the time of publication, Investment Capital Ukraine makes no representation that it is accurate or complete. The information contained herein is subject to change without notice. Copyright

and database rights protection exists in this report and it may not be reproduced, distributed or published by any person for any purpose without the prior express consent of Investment Capital Ukraine LLC. All rights are reserved. Any investments referred to herein may involve significant risk, are not necessarily available in all jurisdictions, may be illiquid and may not be suitable for all investors. The value of, or income from, any investments referred to herein may fluctuate and/or be affected by changes in exchange rates. Past performance is not indicative of future results. Investors should make their own investigations and investment decisions without relying on this report. Only investors with sufficient knowledge and experience in financial matters to evaluate the merits and risks should consider an investment in any issuer or market discussed herein and other persons should not take any action on the basis of this report.



Additional information is available upon request.