Ukraine

Money & bond markets, FX market, macroeconomics

Daily Insight

Liquidity down slightly

Key messages of the today's comments

Domestic liquidity......2

Liquidity down slightly

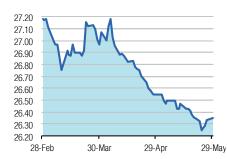
Despite higher revenues to the Treasury of nearly UAH9.6bn last Friday, the impact of its operations was insufficient, resulting in outflows of UAH0.95bn. Although this outflow was partially offset by an increase in cash of UAH0.28bn, there were outflows via other operations of UAH0.14bn. The impact of autonomous non-monetary operations amounted to UAH0.81bn. Additional NBU monetary operations caused an outflow of UAH0.11bn, resulting in total outflows of UAH0.91bn, causing liquidity to decline to UAH110.22bn.

Foreign exchange markets3

Appendix #1: Domestic liquidity.....4

TUESDAY, 30 MAY 2017

Ukraine's hryvnia exchange rate per US dollar (three months through 29 May 2017)



Source: Bloomberg.

Selected indicators of the financial markets (three months through 29 May 2017)

	Last	Daily chg (%)	YTD chg (%)			
DOMESTIC LIQUIDITY						
NBU key policy rate (%)	N/A					
Overnight rate (interbank)	N/A					
Banks reserves (UAHm)	50,665	+1.04	+1.88			
Deposit certificates* (UAHm)	59,552	-2.35	-4.32			
FOREIGN EXCHANGE MARKET						
UAH per US dollar	26.3550	+0.09	-2.75			
Total trade volume (US\$m)	N/A					
UAH index PCI-based	108.139	-0.02	+0.13			
UAH index PPI-based	166.667	-0.02	-1.01			
UKRAINE SOVEREIGN EUROBOND MARKET						
CDS 5yr	595bp	+0bp	+0bp			
GLOBAL FINANCIAL MARKET INDICATORS						
S&P 500	2,415.82	+0.03	+7.91			
MSCI EM	1,015.19	-0.18	+17.73			
US dollar index (DXY)	97.442	+0.00	-4.66			
EUR / USD	1.1164	-0.17	+6.15			
Crude oil WTI (US\$/bbl)	N/A	-100.00	-100.00			
Crude oil BRENT (US\$/bbl)	52.29	+0.27	-7.97			
CRB, commodities index	N/A					
Gold (US\$/ounce)	1,269.50	+0.21	+10.17			

Notes: * NBU's short-term bonds. Source: Bloomberg, ICU.



Domestic liquidity

Liquidity down slightly

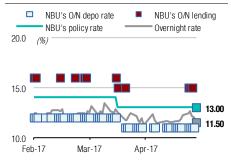
Despite higher revenues to the Treasury of nearly UAH9.6bn last Friday, the impact of its operations was insufficient, resulting in outflows of UAH0.95bn. Although this outflow was partially offset by an increase in cash of UAH0.28bn, there were outflows via other operations of UAH0.14bn. The impact of autonomous non-monetary operations amounted to UAH0.81bn. Additional NBU monetary operations caused an outflow of UAH0.11bn, resulting in total outflows of UAH0.91bn, causing liquidity to decline to UAH110.22bn.

ON CDs were down UAH0.14bn and 14-day CDs fell to UAH1.30bn, causing total CDs outstanding to decrease UAH1.43bn to UAH59.52bn. Banks' correspondent accounts with the NBU rose only UAH0.52bn, accumulating only a portion of funds withdrawn from CDs.

Investment implications: The Treasury remains the main source for volatility in liquidity, and the impact was minimized recently by an increase in expenditures. On the other hand, such high revenues are usually received only once per month, and yesterday and today we could see lower outflows to Treasury accounts. At the same time, the Treasury could decrease expenditures and the net impact could be negative and significant. With this in mind, we do not anticipate a large decline in liquidity.

Taras Kotovych, Kyiv, (044) 220-0120 ext.724

Interest rates in the banks' reserves market (three months through 29 May 2017)



Source: Bloomberg, ICU.

Key indicators (as of 29 May 2017)

		chg (%)	chg (%)	chg (%)	chg (%)	
BANKS' RESE	RVES MA	RKET (%)				
NBU rate ¹	N/A	N/A	N/A	N/A	N/A	
Overnight	N/A	N/A	N/A	N/A	N/A	
KYIV PRIME RATES (%)						
Overnight	N/A	N/A	N/A	N/A	N/A	
1 week	N/A	N/A	N/A	N/A	N/A	
1 month	N/A	N/A	N/A	N/A	N/A	
2 months	N/A	N/A	N/A	N/A	N/A	
3 months	N/A	N/A	N/A	N/A	N/A	
DOMESTIC LIQUIDITY (UAH MILLION)						

Daily Weekly Monthly

YTD

			•			
Reserves ²	50,665	+1.04	+17.25	+12.23	+1.88	
DepCerts ³	59,552	-2.35	+1.43	-24.51	-4.32	
Total	110,217	-0.82	+8.13	-11.14	-1.57	
BREAKDOWN OF GOVT BOND HOLDERS (UAH MILLION)						
NBU	N/A	N/A	N/A	N/A	N/A	
Banks	N/A	N/A	N/A	N/A	N/A	
Residents	N/A	N/A	N/A	N/A	N/A	
Non-res ⁴	N/A	N/A	N/A	N/A	N/A	
Total	N/A	N/A	N/A	N/A	N/A	
IMPLIED YIELDS OF THE UAH NDF MARKET (%)						
3 months	N/A	N/A	N/A	N/A	N/A	
6 months	N/A	N/A	N/A	N/A	N/A	
9 months	N/A	N/A	N/A	N/A	N/A	
1 year	N/A	N/A	N/A	N/A	N/A	
UKRAINE SOVEREIGN EUROBOND MARKET						
CDS 5yr	595	+0bp	+0bp	-17bp	+0bp	

Notes: [1] NBU's key policy rate; [2] stock of banks' reserves held at NBU; [3] stock of NBU's short-term bonds; [4] non-residents.

Source: Bloomberg, ICU.



Foreign exchange markets

Key indicators (as of 29 травня 2017)

ast Daily Weekly Monthly YTD chg (%) chg (%) chg (%) chg (%) chg (%)

EXCHANGE RATES (PER US DOLLAR, EXCEPT EURO, POUND)					
UAH	26.3550	+0.09	+0.10	-0.72	-2.75
USD ¹	97.442	+0.00	+0.47	-1.62	-4.66
EUR	1.1164	-0.17	-0.65	+2.47	+6.15
JPY	111.2700	-0.05	-0.03	-0.20	-4.86
GBP ²	1.2840	+0.28	-1.23	-0.86	+4.05
CNY	N/A	N/A	N/A	N/A	N/A
RUB	56.5029	-0.02	-0.24	-0.75	-8.18

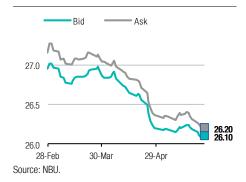
Notes: [1] DXY, US dollar index; [2] British pound. Source: Bloomberg, ICU.

Ukraine hryvnia UAH exchange rate per US dollar at the interbank market (three months through 29 May 2017)

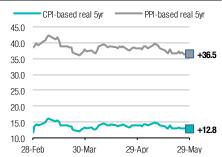


Notes: the chart provides labels for the average exchange rate at last two NBU auctions (one on buying FX from the market and one on selling it). Source: NBU, Bloomberg, ICU.

Ukraine hryvnia UAH exchange rate per US dollar at the cash market (three months through 29 May 2017)



UAH exchange rate misalignment¹ from fundamental level² (%) (three months through 29 May 2017)



Notes: [1] "+" overvalued, "-" undervalued; [2] based on the UAH's CPI- and PPI-based real TWIs. Source: ICU.



Appendix #1: Domestic liquidity

Chart 1. Banks reserves usages over last reporting date (UAHm)

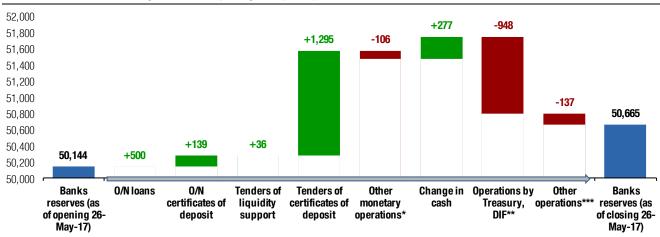


Chart 2. Banks reserves usages over last 90-day period (UAHm)

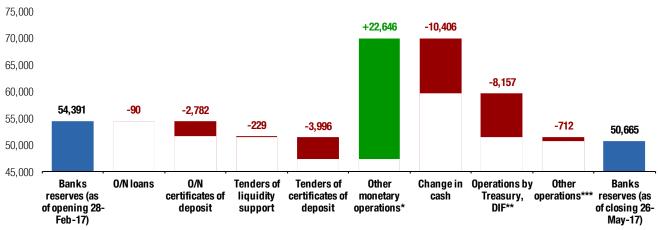


Chart 3. Stocks of NBU's monetary instruments and net position by banks versus NBU (UAHbn)



Source: NBU, ICU.

Notes: [1] data from the NBU's daily reporting https://bank.gov.ua/control/uk/publish/article?art_id=38643651&cat_id=40807142;

* operations repo, purchase and sale of government bonds, FX market interventions, stabilisation loans, FX swap agreements; ** DIF – deposit insurance fund; *** interest payments on NBU's loans and on NBU's certificates of deposit, other operations. Source: NBU, ICU.



This page is intentionally left blank



11th floor, LEONARDO Business Centre 19-21 Bogdan Khmelnytsky Street Kiev, 01030 Ukraine Phone/Fax +38 044 2200120

WEB www.icu.ua







Makar Paseniuk, CFA, Managing Director makar.paseniuk@icu.ua

Ivan Shvydanenko, Director ivan.shvydanenko@icu.ua

Roman Nikitov, ACCA Director roman.nikitov@icu.ua

Yuriy Kamarytskyi, Vice President yuriy.kamarytskyi@icu.ua

Ruslan Kilmukhametov, Director ruslan.kilmukhametov@icu.ua

Ruslan Patlavsky, Director ruslan.patlavsky@icu.ua

STRATEGY AND CORPORATE DEVELOPMENT

Vlad Sinani, Director vlad.sinani@icu.ua

SALES AND TRADING

Konstantin Stetsenko 🔰 Managing Director

konstantin.stetsenko@icu.ua

Liliya Kubytovych 🔰 Asset Management Product Sales liliya.kubytovych@icu.ua

Sergiy Byelyayev

Fixed-Income Trading sergiy.byelyayev@icu.ua

Yevgeniya Gryshchenko

Fixed-Income Sales yevgeniya.gryshchenko@icu.ua Vitaliy Sivach 🔰

Fixed-Income & FX Trading vitaliy.sivach@icu.ua

RESEARCH

Alexander Valchyshen 🔰 Head of Research alexander.valchyshen@icu.ua

Taras Kotovych

Senior financial analyst (Sovereign debt) taras.kotovych@icu.ua

Alexander Martynenko 🔰

Head of corporate research alexander.martynenko@icu.ua

Mykhaylo Demkiv 🔰

Financial analyst (Banks) mykhaylo.demkiv@icu.ua Bogdan Vorotilin 🔰

Financial analyst (Food & Agribusiness) bogdan.vorotilin@icu.ua

Lee Daniels, Rolfe Haas

Editors

Investment Capital Ukraine LLC is regulated by Securities and Stock Market State Commission of Ukraine (license numbers: dealer activity AE 263019, broker activity AE 263018, underwriting activity AE 263020 dated 11 April 2013).

DISCLAIMER

This research publication has been prepared by Investment Capital Ukraine LLC solely for information purposes for its clients. It does not constitute an investment advice or an offer or solicitation for the purchase of sale of any financial instrument. While reasonable care has been taken to ensure that the information contained herein is not untrue or misleading at the time of publication, Investment Capital Ukraine makes no representation that it is accurate or complete. The information contained herein is subject to change without notice. Copyright and database rights protection exists in this report and it may not be reproduced, distributed or published by any person for any purpose without the prior express consent of Investment Capital Ukraine LLC. All rights are reserved. Any investments referred to herein may

involve significant risk, are not necessarily available in all jurisdictions, may be illiquid and may not be suitable for all investors. The value of, or income from, any investments referred to herein may fluctuate and/or be affected by changes in exchange rates. Past performance is not indicative of future results. Investors should make their own investigations and investment decisions without relying on this report. Only investors with sufficient knowledge and experience in financial matters to evaluate the merits and risks should consider an investment in any issuer or market discussed herein and other persons should not take any action on the basis of this report.



Additional information is available upon request.