

Money & bond markets, FX market, macroeconomics

Daily Insight

Liquidity up slightly

Key messages of the today's comments

At the end of last week, liquidity recovered a mere UAH0.49bn to UAH96.39bn, slightly offsetting outflows accumulated over the two previous days. Banks' correspondent accounts with the NBU rose UA0.93bn while total CDs outstanding slid UAH0.44bn to UAH47.56bn.

Foreign exchange markets	3
Appendix #1: Domestic liquidity	4

MONDAY, 27 FEBRUARY 2017

Ukraine's hryvnia exchange rate per US dollar (three months through 24 February 2017)



Source: Bloomberg.

Selected indicators of the financial markets (three months through 24 February 2017)

	Last	Daily chg (%)	YTD chg (%)
DOMESTIC LIQUIDITY			
NBU key policy rate (%)	14.00	+0bp	+0bp
Overnight rate (interbank)	13.00	+20bp	+240bp
Banks reserves (UAHm)	48,837	+4.83	+2.94
Deposit certificates* (UAHm)	47,555	-21.66	-40.14
Deposit certificates* (UAHm) FOREIGN EXCHANGE MARK	,	-21.66	-40.14
	,	-21.66 +0.00	-40.14 -0.72
FOREIGN EXCHANGE MARK	ŒT		
FOREIGN EXCHANGE MARK	(ET 26.9050	+0.00	-0.72

CDS 5yr	601bp	+0bp	+0bp		
GLOBAL FINANCIAL MARKET INDICATORS					
S&P 500	2,367.34	+0.15	+5.74		
MSCI EM	943.52	-0.90	+9.42		
US dollar index (DXY)	100.930	-0.12	-1.25		
EUR / USD	1.0589	+0.07	+0.68		
Crude oil WTI (US\$/bbl)	54.37	-0.15	+1.21		
Crude oil BRENT (US\$/bbl)	56.50	-0.14	-0.56		
CRB, commodities index	N/A				
Gold (US\$/ounce)	1,253.09	+0.26	+8.75		

Notes: * NBU's short-term bonds. Source: Bloomberg, ICU.



Domestic liquidity

Liquidity up slightly

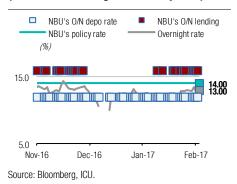
At the end of last week, liquidity recovered a mere UAH0.49bn to UAH96.39bn, slightly offsetting outflows accumulated over the two previous days. Banks' correspondent accounts with the NBU rose UA0.93bn while total CDs outstanding slid UAH0.44bn to UAH47.56bn.

The impact of non-monetary operations showed an increase of UAH0.34bn including a Treasury deficit of UAH0.44bn. The main source that covered outflows to budget was an increase in cash.

Investment implications: Liquidity rose as the Treasury decreased the difference between collected revenues and expenditures. As it is the end of the month, liquidity remains under the pressure of tax payments and should decline further.

Taras Kotovych, Kyiv, (044) 220-0120 ext.724

Interest rates in the banks' reserves market (three months through 24 February 2017)



Key indicators (as of 24 February 2017)

	Last	Daily chg (%)	•	Monthly chg (%)	YTD chg (%)
BANKS' RE	BANKS' RESERVES MARKET (%)				
NBU rate ¹	14.00	+0bp	+0bp	+0bp	+0bp
Overnight	13.00	+20bp	+0bp	+90bp	+240bp
KYIV PRIMI	RATES (%)	١			
Overnight	12.88	-12bp	-12bp	-12bp	-12bp
1 week	14.50	+0bp	+0bp	+0bp	+0bp
1 month	16.13	+0bp	+5bp	+5bp	-37bp
2 months	18.00	+0bp	+0bp	+0bp	+0bp
3 months	18.00	+0bp	+0bp	+0bp	+0bp
DOMESTIC	LIQUIDITY (JAH MILLI	ON)		
Reserves ²	48,837	+4.83	+5.33	-0.31	+2.94
DepCerts ³	47,555	-21.66	-28.76	-33.58	-40.14
Total	96,392	-8.24	-12.34	-17.68	-21.00
BREAKDOWN OF GOVT BOND HOLDERS (UAH MILLION)					V)
NBU	382,074	+0.00	+0.00	-0.33	+7.28
Banks	272,441	+3.61	+3.87	+7.17	+58.09
Residents	24,132	+0.39	+0.62	+1.53	+53.92
Non-res ⁴	5,874	-0.23	-2.42	-7.49	-7.52
Total	684,521	+1.42	+1.51	+2.52	+24.34
IMPLIED Y	IELDS OF T	HE UAH N	IDF MAR	KET (%)	
3 months	13.42	-745bp	-52bp	-521bp	-898bp
6 months	18.63	+8bp	+24bp	+35bp	+16bp
9 months	18.28	+5bp	+19bp	+30bp	+27bp
1 year	17.32	+3bp	+15bp	+28bp	+32bp
UKRAINE SOVEREIGN EUROBOND MARKET					
CDS 5yr	601	+0bp	+0bp	+4bp	+0bp

Notes: [1] NBU's key policy rate; [2] stock of banks' reserves held at NBU; [3] stock of NBU's short-term bonds; [4] non-residents.

Source: Bloomberg, ICU.



Foreign exchange markets

Key indicators (as of 24 лютого 2017)

Last Daily Weekly Monthly YTD chg (%) chg (%) chg (%) chg (%) chg (%)

EXCHANGE RATES (PER US DOLLAR, EXCEPT EURO, POUND)					
UAH	26.9050	+0.00	-0.48	-1.21	-0.72
USD ¹	100.930	-0.12	-0.02	+0.58	-1.25
EUR	1.0589	+0.07	-0.25	-1.32	+0.68
JPY	112.8000	+0.17	-0.04	-0.87	-3.56
GBP ²	1.2560	+0.03	+1.19	+0.32	+1.78
CNY	6.8710	+0.07	+0.07	+0.17	-1.07
RUB	57.7351	-0.07	-0.95	-2.60	-6.18

Notes: [1] DXY, US dollar index; [2] British pound. Source: Bloomberg, ICU.

Ukraine hryvnia UAH exchange rate per US dollar at the interbank market (three months through 24 February 2017)

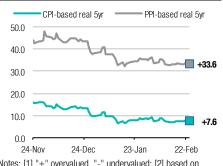


Notes: the chart provides labels for the average exchange rate at last two NBU auctions (one on buying FX from the market and one on selling it). Source: NBU, Bloomberg, ICU.

Ukraine hryvnia UAH exchange rate per US dollar at the cash market (three months through 24 February 2017)



UAH exchange rate misalignment¹ from fundamental level² (%) (three months through 24 February 2017)



Notes: [1] "+" overvalued, "-" undervalued; [2] based on the UAH's CPI- and PPI-based real TWIs. Source: ICU.

Readers may follow the ICU trade-weighted indices of the local-currency, the hryvnia (UAH), on the ICU <u>website</u>.



Appendix #1: Domestic liquidity

Chart 1. Banks reserves usages over last reporting date (UAHm)

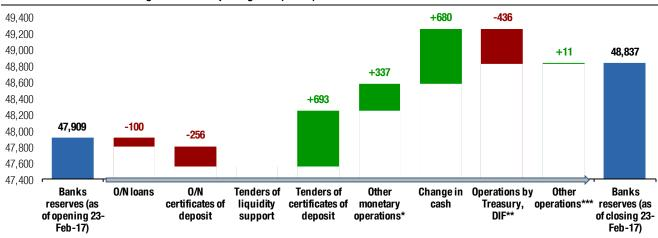
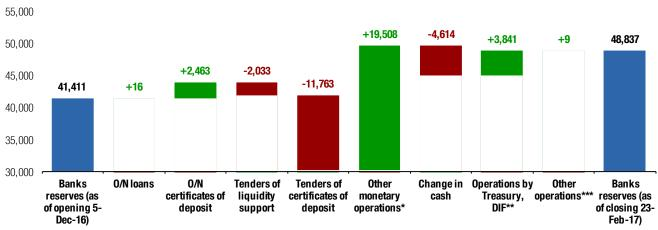
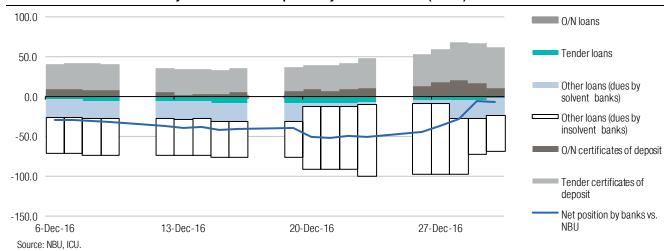


Chart 2. Banks reserves usages over last 30-day period (UAHm)



Notes: [1] data from the NBU's daily reporting $\underline{https://bank.gov.ua/control/uk/publish/article?art_id=38643651&cat_id=40807142$

Chart 3. Stocks of NBU's monetary instruments and net position by banks versus NBU (UAHbn)



^{*} operations repo, purchase and sale of government bonds, FX market interventions, stabilisation loans, FX swap agreements; ** DIF – deposit insurance fund; *** interest payments on NBU's loans and on NBU's certificates of deposit, other operations. Source: NBU, ICU.



This page is intentionally left blank



11th floor, LEONARDO Business Centre 19-21 Bogdan Khmelnytsky Street Kiev, 01030 Ukraine Phone/Fax +38 044 2200120

WEB www.icu.ua





CORPORATE FINANCE

Makar Paseniuk, CFA, Managing Director makar.paseniuk@icu.ua

Ivan Shvydanenko, Director ivan.shvydanenko@icu.ua

Roman Nikitov, ACCA Director roman.nikitov@icu.ua

Yuriy Kamarytskyi, Vice President yuriy.kamarytskyi@icu.ua

Ruslan Kilmukhametov, Director ruslan.kilmukhametov@icu.ua

Ruslan Patlavsky, Director ruslan.patlavsky@icu.ua

STRATEGY AND CORPORATE DEVELOPMENT

Vlad Sinani, Director vlad.sinani@icu.ua

SALES AND TRADING

Konstantin Stetsenko 🔰 Managing Director konstantin.stetsenko@icu.ua

Liliya Kubytovych 🔰 Asset Management Product Sales liliya.kubytovych@icu.ua

Sergiy Byelyayev Fixed-Income Trading sergiy.byelyayev@icu.ua

Yevgeniya Gryshchenko Fixed-Income Sales yevgeniya.gryshchenko@icu.ua Vitaliy Sivach 🔰

Fixed-Income & FX Trading vitaliy.sivach@icu.ua

RESEARCH DEPARTMENT

Alexander Valchyshen Head of Research alexander.valchyshen@icu.ua

Taras Kotovych Senior financial analyst (Sovereign debt) taras.kotovych@icu.ua

Alexander Martynenko 🔰 Head of corporate research alexander.martynenko@icu.ua

Mykhaylo Demkiv 🔰 Financial analyst (Banks) mykhaylo.demkiv@icu.ua Bogdan Vorotilin 🔰

Financial analyst (Food & Agribusiness) bogdan.vorotilin@icu.ua

Lee Daniels, Rolfe Haas **Editors**

Investment Capital Ukraine LLC is regulated by Securities and Stock Market State Commission of Ukraine (license numbers: dealer activity AE 263019, broker activity AE 263018, underwriting activity AE 263020 dated 11 April 2013).

DISCLAIMER

This research publication has been prepared by Investment Capital Ukraine LLC solely for information purposes for its clients. It does not constitute an investment advice or an offer or solicitation for the purchase of sale of any financial instrument. While reasonable care has been taken to ensure that the information contained herein is not untrue or misleading at the time of publication, Investment Capital Ukraine makes no representation that it is accurate or complete. The information contained herein is subject to change without notice. Copyright and database rights protection exists in this report and it may not be reproduced, distributed or published by any person for any purpose without the prior express consent of Investment Capital Ukraine LLC. All rights are reserved. Any investments referred to herein may

involve significant risk, are not necessarily available in all jurisdictions, may be illiquid and may not be suitable for all investors. The value of, or income from, any investments referred to herein may fluctuate and/or be affected by changes in exchange rates. Past performance is not indicative of future results. Investors should make their own investigations and investment decisions without relying on this report. Only investors with sufficient knowledge and experience in financial matters to evaluate the merits and risks should consider an investment in any issuer or market discussed herein and other persons should not take any action on the basis of this report.



Additional information is available upon request.