Bond
Scope

Bonds

Bond Market Insight Insignificant borrowings

Government bond auction results

Following last week's cancelled 2-year bond offering and this Tuesday's insignificant budget proceeds, yesterday the MoF sold UAH50.0m of 3-year bonds. As the outstanding placement of this issue increased to UAH535.0m, although the interest rate was lower two weeks ago, yesterday interest rates returned to the previous level of 20%. Only two bids were submitted at this interest rate, a level that is both the cut-off and coupon rate for these bonds, for a total of UAH50.0m which was fully accepted by the MoF. Notably, fell nearly 10-fold from the UAH470m in demand seen two weeks ago.

In general, recent auctions have attracted small demand mostly concentrated on longer maturities at higher interest rates. However, demand for longer term bonds is limited due to the short-term character of liquidity at the market while short-term bonds are unattractive as the offered interest rates are lower than those for NBU CDs. If this discrepancy continues, demand for primary auctions will continue to attract low demand as the MoF refuses to raise interest rates as treasury account funds remain high.

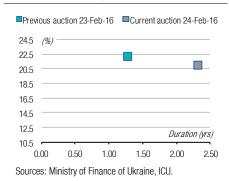
Table 1. Details of last government bond auction

ISIN	Coupon rate (%)	•	Maturity	Qty of bonds sold	Price (UAH)	Pro- ceeds² (UAHm)	Volume² (UAHm)	YTM ³ (%)	Out- standing (m)
UA4000192660	20.00	SA	23-Jan-19	50,000	1,015.30	50.77	50.00	21.06	535.00
Total				50,000		50.77	50.00		535.00

Note: Note: [1] payment frequency abbreviations: Q - quarterly, SA - semi-annually; [2] proceeds and volumes for the USDdenominated bonds are calculated based on the previous day last price of USD/UAH exchange rate 1; [3] yields on couponbearing bonds are effective yields to maturity. Sources: Ministry of Finance of Ukraine, Bloomberg, Investment Capital Ukraine IIC.

THURSDAY, 25 FEBRUARY 2016

Term structure of yields



Auction results

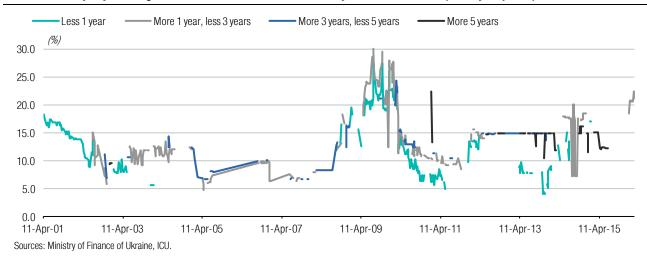
Auction	Last P 24-Feb-16 23	revious -Feb-16	Change
Breakdown by	v yields (%)		
3-month			
6-month			
9-month			
1-year			
2-year		22.25	
3-year	21.06		
5-year			
Breakdown by	v proceeds (UAHm)		
3-month			
6-month			
9-month			
1-year			
2-year		0.55	
3-year	50.77		
5-year			
Total	50.77	0.55	91.66x

Notes: yields on coupon bearing bonds are effective yields to maturity; [1] only bonds that were placed via the auctions: [2] WA life - weighted average life or years to maturity.

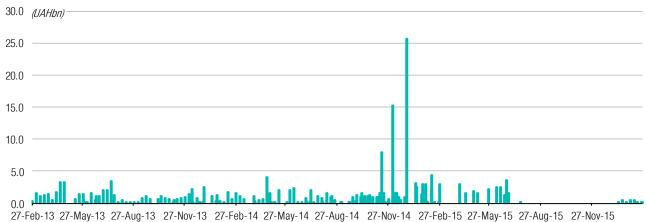
Sources: Ministry of Finance of Ukraine, ICU.

Appendix: Auctions history and schedule for 2014

Chart 1. History of yields at government bond auctions: breakdown by tenor of bonds sold (last 3-year period)







27-Feb-13 27-May-13 27-Aug-13 27-Nov-13 27-Feb-14 27-May-14 27-Aug-14 27-Nov-14 27-Feb-15 27-May-15 27-Aug-15 27-Nov-15 Sources: Ministry of Finance of Ukraine, ICU.

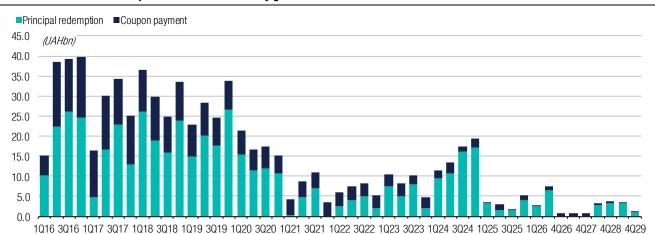


Chart 3. Schedule of redemptions of the local-currency government bonds*

Note: the chart depicts data on bonds, which were placed via the auctions, i.e. it does not contain data on recapitalisation bonds. Sources: Ministry of Finance of Ukraine, ICU.

Table 2. Schedule of government bond auctions in 2014

Action dates, tenors of bonds to be offered and volume (in hryvnia) of government's refinancing needs for the next 7-day period as of auction date

Month	Auction details	1st Tuesday	2nd Tuesday	3rd Tuesday	4th Tuesday	5th Tuesday
January	Auction date	5 January 2016	12 January 2016	19 January 2016	26 January 2016	
	Short-term bonds	N/A	N/A	N/A	N/A	
	Medium-term bonds	N/A	N/A	N/A	N/A	
	Next 7 days refinancing needs	0.00	0.00	0.00	0.00	
February	Auction date	2 February 2016	9 February 2016	16 February 2016	23 February 2016	
	Short-term bonds	N/A	N/A	N/A	N/A	
	Medium-term bonds	N/A	N/A	N/A	N/A	
	Next 7 days refinancing needs	0.00	0.00	0.00	829,181,572.50	
March	Auction date	1 March 2016	8 March 2016	15 March 2016	22 March 2016	29 March 2016
	Short-term bonds	N/A	N/A	N/A	N/A	N/A
	Medium-term bonds	N/A	N/A	N/A	N/A	N/A
	Next 7 days refinancing needs	1,083,750,000.00	1,537,181,239.50	9,675,054,952.50	1,381,020,619.00	714,523,137.00
April	Auction date	5 April 2016	12 April 2016	19 April 2016	26 April 2016	
	Short-term bonds	N/A	N/A	N/A	N/A	N/A
	Medium-term bonds	N/A	N/A	N/A	N/A	N/A
	Next 7 days refinancing needs	1,234,578,150.00	5,024,719,358.50	1,758,992,238.00	4,447,769,969.25	
Мау	Auction date	3 May 2016	10 May 2016	17 May 2016	24 May 2016	31 May 2016
-	Short-term bonds	N/A	N/A	N/A	N/A	N/A
	Medium-term bonds	N/A	N/A	N/A	N/A	N/A
	Next 7 days refinancing needs	1,027,057,389.15	5,016,490,636.00	1,237,458,260.00	3,077,802,083.13	3,472,932,381.38
June	Auction date	7 June 2016	14 June 2016	21 June 2016	28 June 2016	
	Short-term bonds	N/A	N/A	N/A	N/A	
	Medium-term bonds	N/A	N/A	N/A	N/A	
	Next 7 days refinancing needs	3,374,654,460.00	1,224,443,362.50	5,499,118,646.25	2,231,967,890.00	
July	Auction date	5 July 2016	12 July 2016	19 July 2016	26 July 2016	
	Short-term bonds	N/A	N/A	N/A	N/A	N/A
	Medium-term bonds	N/A	N/A	N/A	N/A	N/A
	Next 7 days refinancing needs	3,902,346,117.59	3,711,656,460.75	7,028,353,369.71	1,042,028,613.75	
August	Auction date	2 August 2016	9 August 2016	16 August 2016	23 August 2016	30 August 2016
J	Short-term bonds	N/A	N/A	N/A	N/A	N/A
	Medium-term bonds	N/A	N/A	N/A	N/A	N/A
	Next 7 days refinancing needs	1,713,428,770.61	8,338,243,802.19	1,169,987,129.25	2,579,181,572.50	1,083,750,000.00
Septembe	r Auction date	6 September 2016	13 September 2016	20 September 2016	27 September 2016	
	Short-term bonds	N/A	N/A	N/A	N/A	
	Medium-term bonds	N/A	N/A	N/A	N/A	
	Next 7 days refinancing needs	446,606,239.50	4,984,637,452.50	565,104,479.00	2,653,927,895.50	
October	Auction date	4 October 2016	11 October 2016	18 October 2016	25 October 2016	
	Short-term bonds	N/A	N/A	N/A	N/A	
	Medium-term bonds	N/A	N/A	N/A	N/A	
	Next 7 days refinancing needs	1,234,578,150.00	939,031,858.50	3,553,215,472.00	9,205,328,306.75	
November	Auction date	1 November 2016	8 November 2016	15 November 2016	22 November 2016	29 November 2016
	Short-term bonds	N/A	N/A	N/A	N/A	N/
	Medium-term bonds	N/A	N/A	N/A	N/A	N/A
	Next 7 days refinancing needs	1,969,036,389.15	3,470,520,636.00	3,101,328,260.00	1,960,146,283.13	4,168,608,481.38
December	Auction date	6 December 2016	13 December 2016	20 December 2016	27 December 2016	,,,
	Short-term bonds	N/A	N/A	N/A	N/A	
	Medium-term bonds	N/A	N/A	N/A	N/A	
	Next 7 days refinancing needs	4,172,611,960.00	3,724,914,105.00	1,504,059,701.25	660,717,890.00	

Notes: 1) highlighted data in the rows of "Next 7 days refinancing needs" indicates critical volume of refinancing needs (i.e. above UAH0.5bn) for the government in the next 7-day period; 2) the volume of refinancing needs include principal redemptions and coupon payments.

Sources: Ministry of Finance of Ukraine, Investment Capital Ukraine LLC.

This page is intentionally left blank

ICU

Disclosures

ANALYST CERTIFICATION

This research publication has been prepared by the analyst(s), whose name(s) appear on the front page of this publication. The analyst(s) hereby certifies that the views expressed within this publication accurately reflect her/his own views about the subject financial instruments or issuers and no part of her/his compensation was, is, or will be directly or indirectly related to the inclusion of specific recommendations or views within this research publication.

EQUITY RATING DEFINITIONS

Buy: Forecasted 12-month total return greater than 20%

- Hold: Forecasted 12-month total return 0% to 20%
- Sell: Forecasted 12-month total return less than 0%

Note: total return is share price appreciation to a target price in relative terms plus forecasted dividend yield.

DEBT RATING DEFINITIONS

Buy: Forecasted 12-month total return significantly greater than that of relevant benchmark

- Hold: Forecasted 12-month total return is in line with or modestly deviates from relevant benchmark
- Sell: Forecasted 12-month total return significantly less than that of relevant benchmark



11th floor, LEONARDO Business Centre 19-21 Bogdan Khmelnytsky Street Kiev, 01030 Ukraine Phone/Fax +38 044 2200120

CORPORATE FINANCE

Makar Paseniuk, CFA, Managing Director makar.paseniuk@icu.ua

Ivan Shvydanenko, Director ivan.shvydanenko@icu.ua

STRATEGY AND CORPORATE DEVELOPMENT

Vlad Sinani, Director vlad.sinani@icu.ua

SALES AND TRADING

Konstantin Stetsenko Managing Director konstantin.stetsenko@icu.ua

Liliya Kubytovych Asset Management Product Sales liliya.kubytovych@icu.ua

RESEARCH DEPARTMENT

Alexander Valchyshen Head of Research alexander.valchyshen@icu.ua

Taras Kotovych Senior financial analyst (Sovereign debt) taras.kotovych@icu.ua Sergiy Byelyayev Fixed-Income Trading sergiy.byelyayev@icu.ua

WEB www.icu.ua

roman.nikitov@icu.ua

yuriy.kamarytskyi@icu.ua

Roman Nikitov, ACCA Director

Yuriy Kamarytskyi, Vice President

Yevgeniya Gryshchenko Fixed-Income Sales yevgeniya.gryshchenko@icu.ua

Alexander Martynenko Head of corporate research alexander.martynenko@icu.ua

Mykhaylo Demkiv Financial analyst (Banks) mykhaylo.demkiv@icu.ua Ruslan Kilmukhametov, Director ruslan.kilmukhametov@icu.ua

Ruslan Patlavsky, Director ruslan.patlavsky@icu.ua

F 🕟 🔰 🥘 ICU_UA

Vitaliy Sivach Fixed-Income & FX Trading vitaliy.sivach@icu.ua

Bogdan Vorotilin Financial analyst (Food & Agribusiness) bogdan.vorotilin@icu.ua

Lee Daniels, Rolfe Haas Editors

Investment Capital Ukraine LLC is regulated by Securities and Stock Market State Commission of Ukraine (license numbers: dealer activity AE 263019, broker activity AE 263018, underwriting activity AE 263020 dated 11 April 2013).

DISCLAIMER

This research publication has been prepared by Investment Capital Ukraine LLC solely for information purposes for its clients. It does not constitute an investment advice or an offer or solicitation for the purchase of sale of any financial instrument. While reasonable care has been taken to ensure that the information contained herein is not untrue or misleading at the time of publication, Investment Capital Ukraine makes no representation that it is accurate or complete. The information contained herein is subject to change without notice. Copyright and database rights protection exists in this report and it may not be reproduced, distributed or published by any person for any purpose without the prior express consent of Investment Capital Ukraine LLC. All rights are reserved. Any investments referred to herein may

involve significant risk, are not necessarily available in all jurisdictions, may be illiquid and may not be suitable for all investors. The value of, or income from, any investments referred to herein may fluctuate and/or be affected by changes in exchange rates. Past performance is not indicative of future results. Investors should make their own investigations and investment decisions without relying on this report. Only investors with sufficient knowledge and experience in financial matters to evaluate the merits and risks should consider an investment in any issuer or market discussed herein and other persons should not take any action on the basis of this report.



Additional information is available upon request.